KCC Fall 2017 At A Glance

A. Total Enrollment

Degree	10,915
Non-Degree, Non-College Now	944
College Now	3,176
Total Credit Enrollment	15,035

B. Race and Ethnicity

Asian	15.6%
Black, Non-Hispanic	29.8%
Hispanic	17.3%
White, Non-Hispanic	37.1%
Other	0.2%

C. Gender

Female	55.3%
Male	44.7%

D. Age (Degree Students)

Under 20	23.6%
20 - 22	34.6%
23 - 29	25.9%
30 and over	15.9%

E. U.S. and Foreign Birth

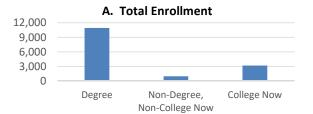
U.S. Born	54.4%
Foreign Born	45.6%

F. Places of Birth (among those born outside USA)

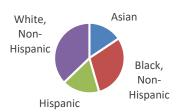
North America	2.9%
Caribbean	21.1%
Central & South America	7.7%
Europe	24.2%
Africa	7.0%
Asia	37.0%

G. Top Five Majors

Liberal Arts	4179
Business Administration	942
Criminal Justice	857
Biology	677
Accounting	424



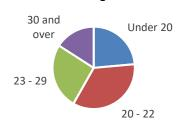
B. Race and Ethnicity



C. Gender



D. Age



E. U.S. and Foreign Birth



KCC Fall 2017 At A Glance

H. Number of N	lative Languages	73	
	Time Freshmen ncial Aid (Fall 2016)	79%	J. Full-
J. Full- or Part-	Time Status Attending Full Time Attending Part Time	55.1% 44.9%	Attending Part Time
K. Borough of F	Residence (Including Co	llege Now)	
	Brooklyn Queens	79.7% 5.6%	`
	Staten Island Manhattan	10.9% 1.5%	Manhatta _
	iviannatian Bronx	1.5%	iviannatta _ n
	Outside NYC	0.7%	Staten Island Queens
	01 1 1 5 1 1 1 1		Queens
M. New Degree	Student Distribution	4000	
۸dvan	First Time Freshmen	1968 1398	
Auvan	nced Standing Transfer Readmitted	610	
	Neaumilleu	3976	
N. Degrees Aw	arded	3370	
	January	690	
	June	1316	
_	August	601	
То	tal Degrees Awarded	2607	

. Full- or Part-Time Status

