## KCC Fall 2016 At A Glance

#### A. Total Enrollment

| Degree                         | 11,702 |
|--------------------------------|--------|
| Non-Degree, Non-College Now    | 956    |
| College Now                    | 3,310  |
| <b>Total Credit Enrollment</b> | 15,968 |

#### B. Race and Ethnicity

| Asian               | 15.7% |
|---------------------|-------|
| Black, Non-Hispanic | 31.4% |
| Hispanic            | 17.6% |
| White, Non-Hispanic | 35.1% |
| Other               | 0.2%  |
|                     |       |

#### C. Gender

| Female | 54.6% |
|--------|-------|
| Male   | 45.4% |

## D. Age (Degree Students)

| Under 20    | 23.5% |
|-------------|-------|
| 20 - 22     | 35.7% |
| 23 - 29     | 26.1% |
| 30 and over | 14.7% |

## E. U.S. and Foreign Birth

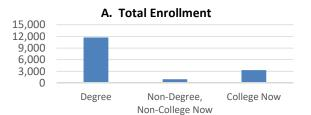
| U.S. Born    | 55.5% |
|--------------|-------|
| Foreign Born | 44.5% |

## F. Places of Birth (among those born outside USA)

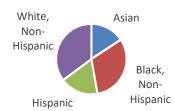
| (                       |       |
|-------------------------|-------|
| North America           | 3.6%  |
| Caribbean               | 20.8% |
| Central & South America | 8.3%  |
| Europe                  | 22.2% |
| Africa                  | 6.5%  |
| Asia                    | 38.6% |

## G. Top Five Majors

| Liberal Arts            | 4611 |
|-------------------------|------|
| Criminal Justice        | 909  |
| Business Administration | 952  |
| Biology                 | 725  |
| Mental Health           | 430  |



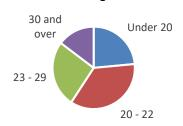
## **B.** Race and Ethnicity



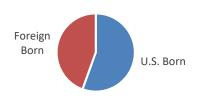
#### C. Gender



#### D. Age



#### E. U.S. and Foreign Birth



# KCC Fall 2016 At A Glance

| H. Number of Native Languages  | 73   |   |
|--|--|---|
| I. Percent Full-Time Freshmen<br>Receiving Financial Aid (Fall 2014)   | 85%  | J. Full- or Part-Time Status                              |
| J. Full- or Part-Time Status Attending Full Time Attending Part Time  K. Borough of Residence (Including Col Brooklyn Queens Staten Island                   | 55.5%<br>44.5%<br>lege Now)<br>79.7%<br>6.3%<br>9.9%             | Attending Part Time Attending Full Time                   |
| Manhattan<br>Bronx<br>Outside NYC  | 1.6%<br>1.8%<br>0.7%   | Manhatta K. Residence  n Bronx Outside NYC  Island Queens |
| M. New Degree Student Distribution First Time Freshmen Advanced Standing Transfer Readmitted  N. Degrees Awarded  January June August  Total Degrees Awarded | 2113<br>1395<br>598<br>4106<br>690<br>1368<br>584<br><b>2642</b> | Brooklyn  |